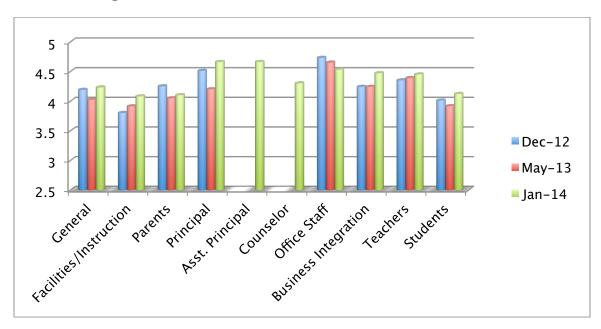
HMCS Faculty & Staff Satisfaction Surveys 2012-2014 Comparison

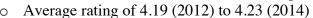
STATISTICS

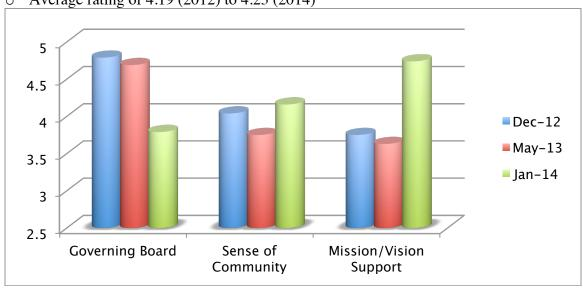
Surveys were completed using a Likert Rating Scale of 1 (Never) to 5 (Always).

	December 2012	May 2013	January 2014
Response Rate:	100%	67%	69%
Overall Average:	4.29	4.29	4.36



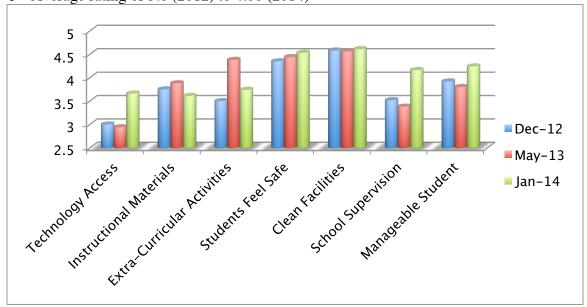
GENERAL QUESTIONS





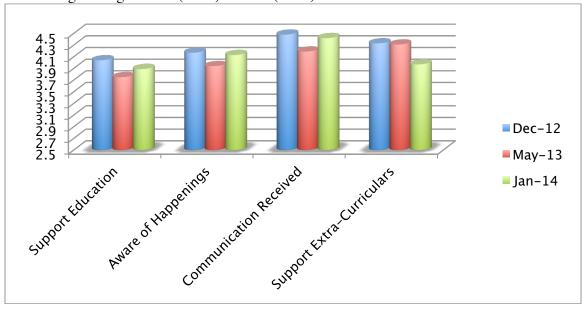
SCHOOL FACILIITES & INSTRUCTION

o Average rating of 3.8 (2012) to 4.08 (2014)



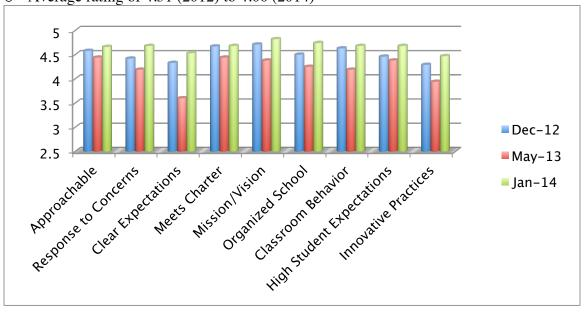
PARENTS

O Average rating of 4.25 (2012) to $4.\overline{10}$ (2014)

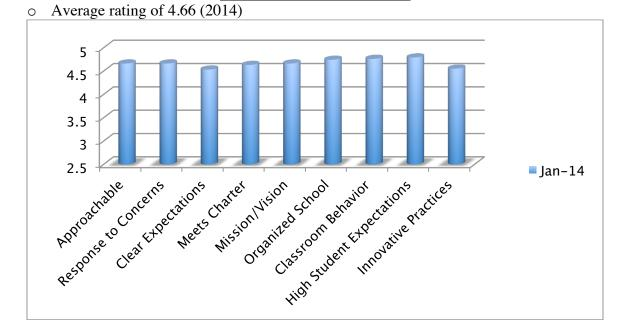


PRINCIPAL

o Average rating of 4.51 (2012) to 4.66 (2014)

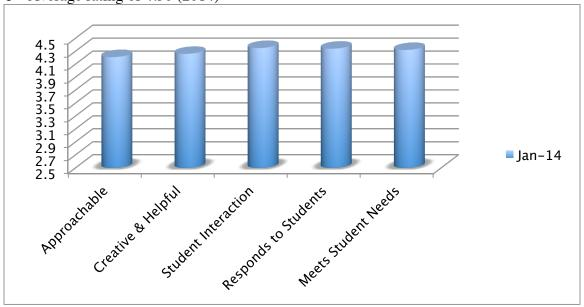


ASSISSTANT PRINCIPAL



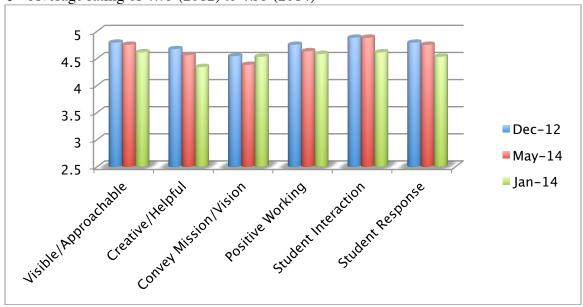
COUNSELOR

o Average rating of 4.30 (2014)



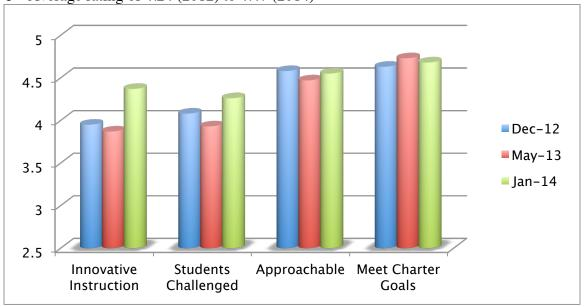
OFFICE STAFF

O Average rating of 4.73 (2012) to 4.53 (2014)



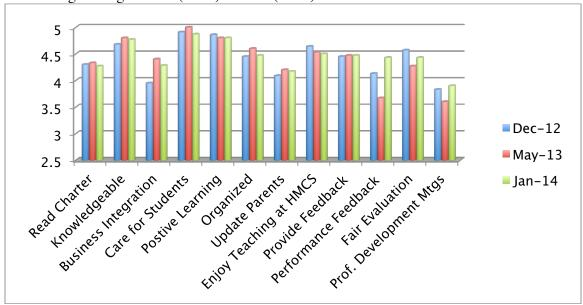
BUSINESS INTEGRATION SUPPORT

o Average rating of 4.24 (2012) to 4.47 (2014)



TEACHERS

O Average rating of 4.35 (2012) to 4.45 (2014)



STUDENTS I TEACH
Average rating of 4.01 (2012) to 4.12 (2014)

